The U.S. Opioid Epidemic: Occupational Health Perspectives



John Howard, M.D.

National Institute for Occupational Safety and Health

Centers for Disease Control and Prevention

U.S. Department of Health and Human Services

4 December 2019

California Industrial Hygiene Council Mark Hopkins Hotel San Francisco, CA

Why Do People Take Substances of Abuse?

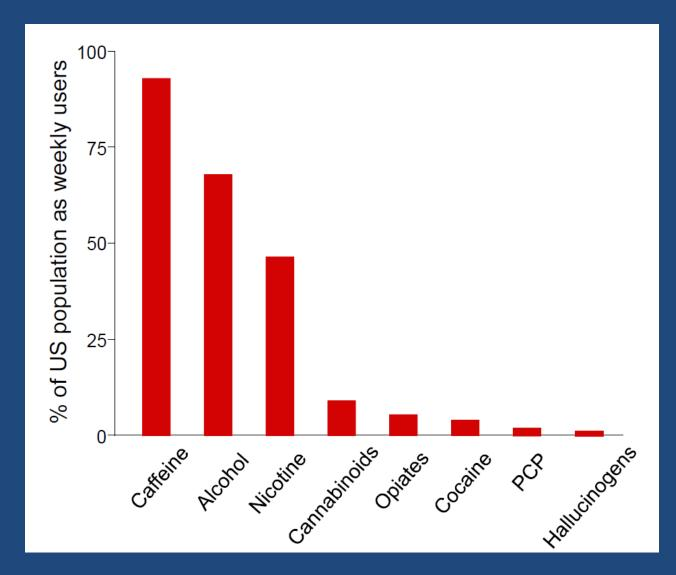
NIDA, 2007

To feel good

To feel better

To do better

Because others are doing it



Overview of the Opioid Epidemic

- Terminology, Pharmacology, History
- Prescribing Epidemic
- Opioid Use Disorder
- Neurobiology of Addiction
- Illicit Epidemic
- Workforce
- Public Policy

Papaver somniferum

- Opium is processed from the latex sap of the opium poppy, Papaver somniferum.
- One of the oldest herbal medicines, has been used as analgesic, sedative, and antidiarrheal drug for 5,000 years.





Opiate vs Opioid

Opiates

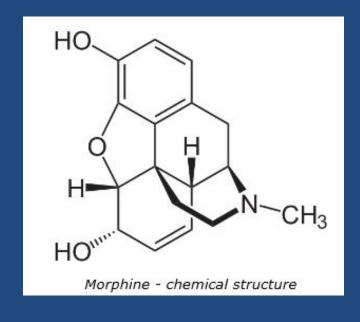
- Chemical compounds that are "extracted" or "refined" from natural plant matter (poppy sap and fibers).
- Opium, morphine, codeine

Opioids

- Chemical compounds that generally are <u>not</u> derived from natural plant matter.
- Most opioids are "made in the lab" or "synthesized."

3 Categories of Opioids

- Natural-occurring opioids
 - Morphine and codeine
- Semi-synthetic opioids
 - Hydrocodone, oxycodone, heroin
- Synthetic opioids
 - Methadone, demerol, tramadol
 - Fentanyl
 - 50x to 100x more potent than morphine
 - Fentanyl analogues (>2000)
 - Carfentanil
 - Used in veterinary medicine for sedating elephants
 - 10,000x more potent than morphine



Pathophysiology

- Opioids increase activity at mu (μ), kappa (κ), and delta (δ) opioid receptors.
- Opioid receptors are activated by both *endogenous* (endorphins) and *exogenous* (opioids) compounds.
- Mu receptors are responsible for most of the clinical effects:
 - Regulate the perception of pain (analgesia)
 - Regulate the perception of pleasure (euphoria)
- Rewarding effects of opioids are accentuated mostly when the drugs are delivered rapidly to the brain through intranasal or intravenous routes

Location of Mu-Opioid Receptors

Brain and Brain Stem

High concentration in the thalamus, periaqueductal gray, insula, and anterior cingulate (regions involved with pain perception), in the ventral tegmental area and nucleus accumbens (regions involved with reward), in the amygdala (a region involved with emotional reactivity to pain), and in the locus ceruleus of the brain stem (nuclei that regulate breathing).

Spinal Cord

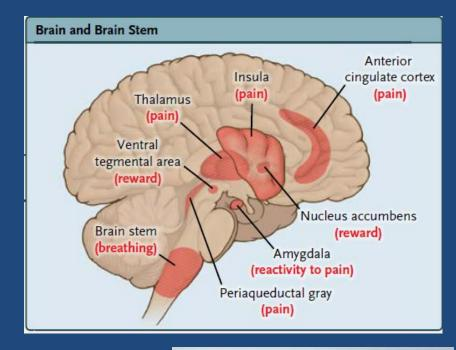
 High concentration of mu-opioid receptors located in the dorsal horn.

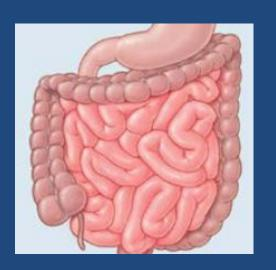
Peripheral Nervous System

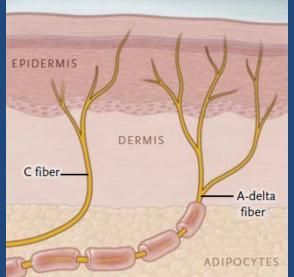
Modulate the perception of pain.

Intestine

Regulates gut motility.







Clinical Manifestations of Overdose

Essential sign is respiratory depression

- Individual with a respiratory rate of 12 breaths/minute or less:
 - Who is not in physiologic sleep
 - Suggests acute opioid intoxication particularly when accompanied by miosis or stupor.

Opioids in the United States—A History

Post-Civil War Era


- Morphine first extracted from opium in pure form in 19th century.
- In decades after Civil War, U.S. developed a narcotics habit when disabled veterans became addicted to morphine.
- Later, genteel "society ladies" dosed up with Laudanum — a tincture of alcohol and opium first prepared in the 16th century by Paracelsus.





Tincture of Laudanum

- Sold as "elixirs" and "syrups"
- Widely used for in children for "teething," as a cough suppressant, and an anti-diarrhea medication





"The Greatest Drug Fiends in the World"

Miroff, N. Washington Post (2017) quoting Hamilton Wright in 1908



U.S. delegation to the *International Opium Conference* at The Hague in 1911. America's first Opium Commissioner, Hamilton Wright, is at left.

Government Reacts to Opium Use

• 1890—U.S. government begins taxing opium.

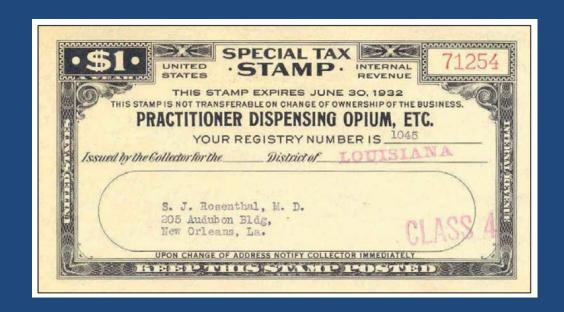
• **1905**—U.S. bans *opium*.

• **1906**—*Pure Food and Drug Act* forced manufacturers to disclose the contents of their products, so consumers wary of *opium* would know if it was in their children's cough syrup.

• **1909**—*Opium Exclusion Act* bans import of opium for *smoking*.

1914—Harrison Narcotics Tax Act

- Required anyone who imported, produced, sold, or dispensed "narcotics" to register, pay a nominal tax, and keep detailed records.
 - Linder v. U.S. (1925)
- With such records, officials could better enforce existing laws, such as those requiring sale by prescription only.





Controlled Substances Act of 1970

• Federal statute prescribing U.S. drug policy under which the manufacture, importation, possession, use and distribution of certain chemical substances is regulated.

• Passed by Congress as Title II of the *Comprehensive Drug Abuse Prevention and Control Act of 1970* and signed into law by President Nixon.

 CSA created 5 Schedules in a hierarchy of production, prescribing and dispensing controls.

| Schedule 1 | Drugs with no currently accepted medical use and a high potential for abuse. They are the most dangerous drugs of all the drug schedules with potentially severe psychological or physical dependence. | - Heroin - Lysergic acid diethylamide (LSD) - Marijuana (Cannabis) - Methylenedioxymethamphetamine (Ecstasy) - Methaqualone - Peyote | |
|------------|--|---|--|
| Schedule 2 | Drugs with a high potential for abuse, with use potentially leading to severe psychological or physical dependence. These drugs are also considered dangerous. | - Combination products with less than 15mg of hydrocodone per dosage unit (Vicodin) - Cocaine - methamphetamine - Methadone - Hydromorphone (Dilaudid) - Meperidine (Demerol) - Oxycodone (OxyContin) - Fentanyl - Dexedrine - Adderall - Ritalin | |
| Schedule 3 | Drugs with a moderate to low potential for physical and psychological dependence. Schedule 3 drugs abuse potential is less than Schedule 1 and Schedule 2 drugs but more than Schedule 4. | Products containing less than 90mg of codeine per dosage unit (Tylenol and codeine) Ketamine Anabolic steroids Testosterone | |
| Schedule 4 | Drugs with a low potential for abuse and low risk of dependence. | - Xanax - Ativan - Soma - Talwin - Darvon - Ambien - Darvocet - Tramadol - Valium | |
| Schedule 5 | Drugs with lower potential for abuse than Schedule 4 and consist of preparations containing limited quantities of certain narcotics. Schedule 5 drugs are generally used for antidiarrheal, antitussive, and analgesic purposes. | Cough preparations with less than 200mg of codeine per 100ml (Robitussin AC) Lomotil Motofen Lyrica Parepectolin | |

Cannabinoids with FDA approval:

Marinol (synTHC)

Syndros (synTHC)

Cesamet (nabilone)

Epidiolex (cannabidiol)

Fast Forward to Present—3 Epidemic Curves

• 1990 to 2013

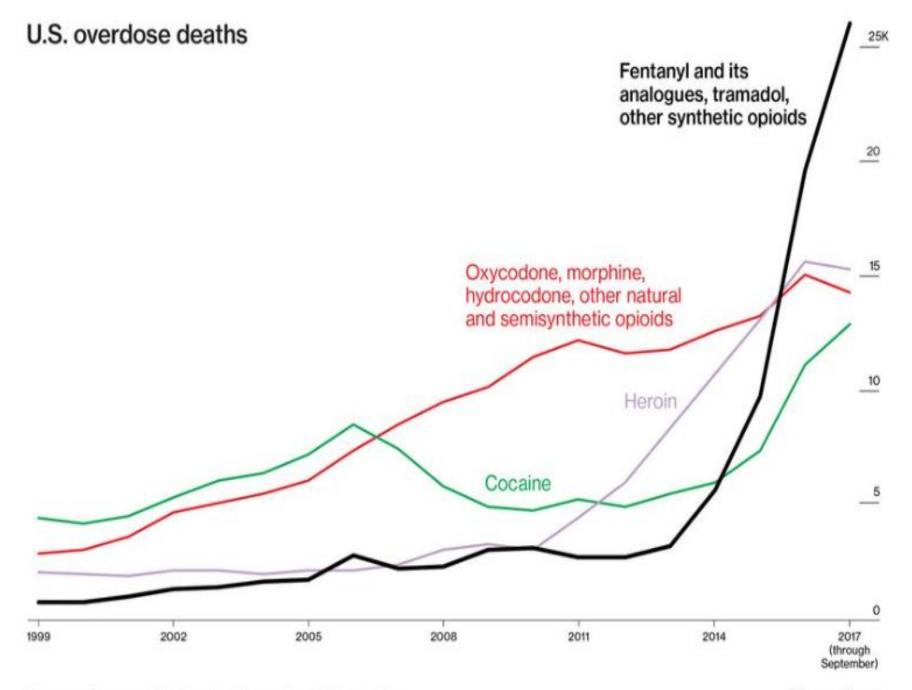
Physician prescribing practices

2010

 Abuse-deterrent reformulation of OxyContin (making it difficult to crush or dissolve) led to quadrupling of heroin deaths (Evans et al., 2019) and 222% increase in hepatitis C infections (Powell et al., 2019).

2013 to Present

- U.S. opioid overdose deaths increased 90% from 25,052 to 47,600
- Driven by illicitly manufactured fentanyl or fentanyl analogs mixed with heroin, sold as heroin, or pressed into counterfeit prescription pills.

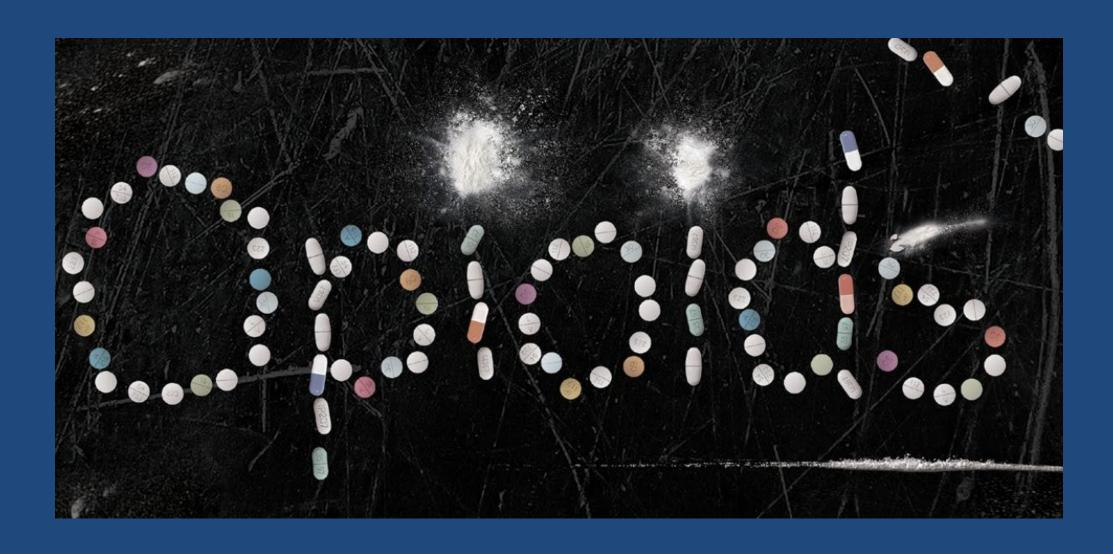


Lifetime odds of death for selected causes, U.S., 2017

| Y | |
|---|--|
| | |
| | |

| Cause of Death | Odds of Dying |
|-----------------------------------|---------------|
| Heart Disease | 1 in 6 |
| Cancer | 1 in 7 |
| Chronic Lower Respiratory Disease | 1 in 27 |
| Suicide | 1 in 88 |
| Opioid overdose | 1 in 96 |
| Motor Vehicle Crash | 1 in 103 |
| Fall | 1 in 114 |
| Gun Assault | 1 in 285 |
| Pedestrian Incident | 1 in 556 |
| Motorcyclist | 1 in 858 |

Prescribing Epidemic



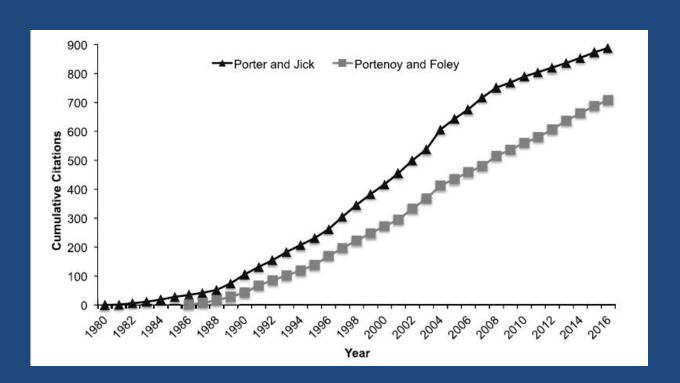
Contributors to Physician Practices

1980

- Porter & Jick (NEJM 1980;302:123)
 - Letter suggested very low (0.03%) addiction rates in hospitalized patients treated with opioids for acute, non-recurrent pain.

1986

- Portenoy & Foley (*Pain* 1986;25:171-186)
 - 2/38 patients (5.3%) with history of substance abuse developed opioid issues.



Contributors to Prescribing Epidemic

1986

- World Health Organization Cancer Pain Relief Guidelines
 - Included opioids for the first time and recognized treatment of pain as a universal right.

• 1990s

- Hospitals begin patient/customer surveys
- Was your pain adequately relieved during your hospital stay?

1996

- American Pain Society—adopts pain as the 5th vital sign.
- FDA approves Oxycontin[®] (oxycodone extended release).
 - Marketed aggressively with claim addiction was very rare.
 - 2010—reformulation of *Oxycontin*® lead to wave of heroin overdose deaths

Contributors to Prescribing Epidemic

1998

- Veterans Health Administration
 - Launches National Pain Management Strategy (pain as the 5th vital sign)
- Federation of State Medical Boards
 - Physicians would *not* receive excessive scrutiny if prescribing notable amounts of opioids.

• 2000

- JCAHO mandates pain assessment and treatment programs by 2001.
- DEA adopts a "balanced policy" examining physician prescribing practices.

2007-2012

- Excessive shipments to pharmacy dispensers
 - 224,260,980 oxycodone shipped to West Virginia, 2007-2012
 - 555,808,292 hydrocodone shipped to West Virginia, 2007-2012
 - 433 opioid pills for every man, woman and child in West Virginia



Virginia Doctor Sentenced to 40 Years For Illegally Prescribing Thousands of Opioid Doses

Smithers was convicted in May of more than 800 counts of illegally distributing opioids, including oxycodone and oxymorphone that caused the death of a West Virginia woman.

Authorities say Smithers prescribed more than 500,000 doses of opioids to patients from Virginia, Kentucky, West Virginia, Ohio and Tennessee while based in Martinsville, Virginia, from 2015 to 2017.

Opioid Use Disorder

DSM5 Opioid use disorder

2-3: mild

4-5: moderate

6+: severe

Tolerance

Withdrawal

Using larger amounts than intended

Persistent desire and inability to cut down

Can't stop despite knowledge of harm

Spending a lot of time using/obtaining/recovering from substance use

Cravings

Using the substance in Dangerous situations

Important social and other activities are given up for drug use

Failed role obligations

Social conflict

The Three C's of Addiction

Loss of Control

 Inability (or persistent desire) to stop or reduce substance use

Cravings

 Strong psychological urge to use

Consequences

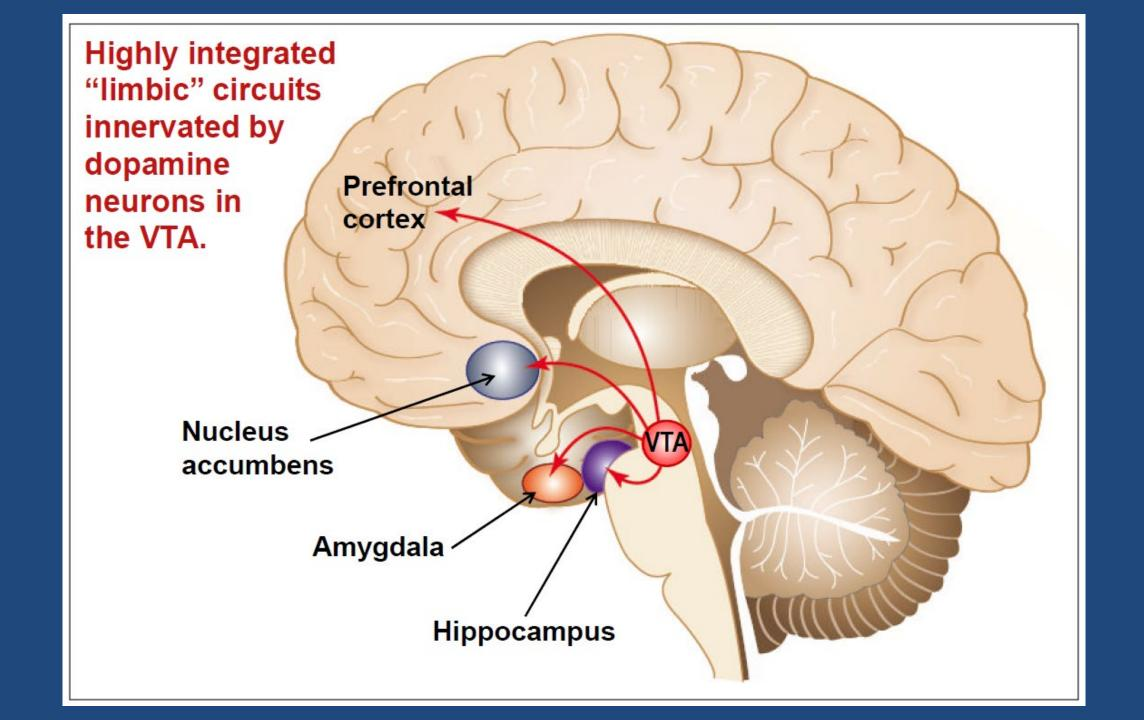
 Continued use despite knowledge of physical, psychological, and social consequences

Explanatory Models of Addiction

- Moral → wrong
- Spiritual → empty
- Psychological -> impulse control
- Behavioral → habit
- Medical → disease

Neurobiology of Addiction—

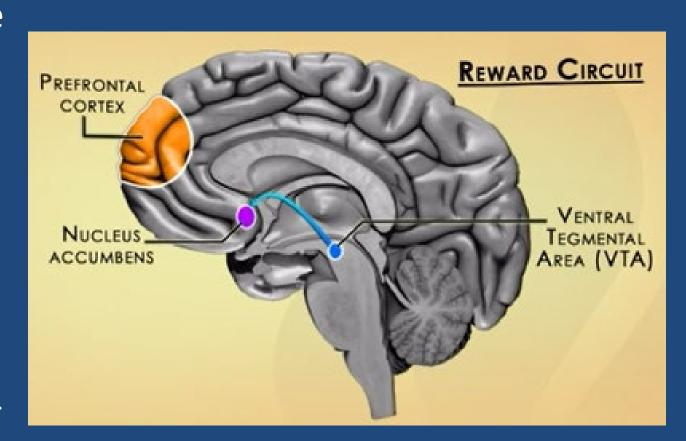
An Acquired Brain Disease



Neural Changes in Addiction

Volkow et al., *NEJM*. 374(4):363-371 (2016)

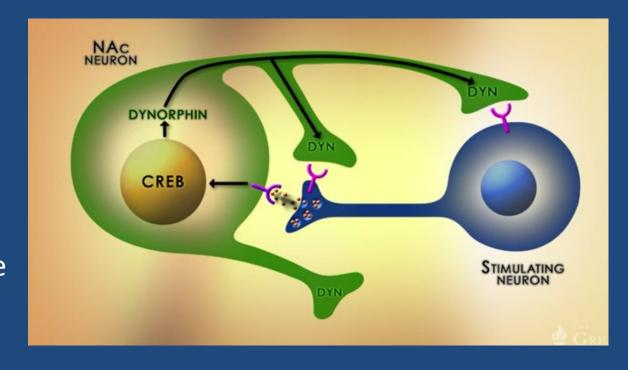
- Desensitization of the pleasure response in the nucleus accumbens
 - Tolerance
- Sensitivity to environmental cues leads to cravings
 - Dependence
- Weakened inhibition from prefrontal cortex
 - Relapse



1. Numbed Pleasure Response—Tolerance

Volkow et al., *NEJM*. 374(4):363-371 (2016)

- NAcc overstimulation produces CREB
 - cAMP response element-binding protein
 - CREB transcribes dynorphin which then inhibits NA.
- Person feels less pleasure from drug
 - Requires more drug to feel same pleasure
 - Less sensitive to all types of pleasures.



- Drug then becomes the ONLY way to feel good
 - Tolerance develops

2. Increased Cravings

Kosten & George (2002); Volkow et al. (2016)

 How much a drug user *likes* the drug declines over time, but how much user *wants* the drugs does not decline

 During periods when the drug is not available, cravings get stronger because the brain remembers the drug

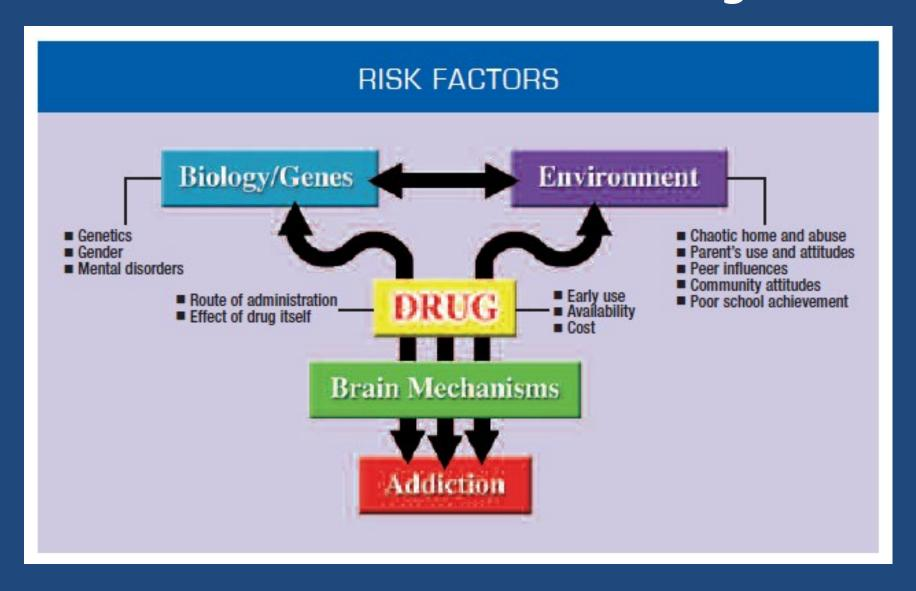
 Cravings may represent increased activity of the cortical excitatory (glutamate) neurotransmitters which drive the resting activity of dopamine-containing VTA neurons.

3. Reduced Self-Control

Volkow et al., NEJM. 374(4):363-371 (2016)

- Pre-frontal cortex (PFC) inhibits more primitive reward circuitry
- Accumulating evidence suggests chronic drug use impairs prefrontal cortex anatomy and function
- Neuroimaging in chronic drug users shows:
 - Reduced pre-frontal cortex activity and volume
- Drug users exhibit cognitive changes
 - Perform poorly on tasks of working memory and decision making
 - Perform poorly on tasks that require sustained attention

No single factor determines whether a person will become addicted to drugs.



CDC Guideline—2016

GUIDELINE FOR PRESCRIBING OPIOIDS FOR CHRONIC PAIN

IMPROVING PRACTICE THROUGH RECOMMENDATIONS

CDC's *Guideline for Prescribing Opioids for Chronic Pain* is intended to improve communication between providers and patients about the risks and benefits of opioid therapy for chronic pain, improve the safety and effectiveness of pain treatment, and reduce the risks associated with long-term opioid therapy, including opioid use disorder and overdose.

The Guideline is not intended for patients who are in active cancer treatment, palliative care, or end-of-life care.

DETERMINING WHEN TO INITIATE OR CONTINUE OPIOIDS FOR CHRONIC PAIN

1 Nonpharmacologic therapy and nonopioid pharmacologic therapy are preferred for chronic pain. Clinicians should consider opioid therapy only if expected benefits for both pain and function are anticipated to outweigh risks to the patient. If opioids are used, they should be combined with nonpharmacologic therapy and nonopioid

2 ESTABLISH GOALS FOR PAIN AND FUNCTION
Before starting opioid therapy for chronic pain, clinicians should establish treatment goals with all patients, including realistic goals for pain and function, and should consider how opioid therapy will be discontinued if benefits do not outweigh risks. Clinicians should continue opioid therapy only if there is clinically meaningful improvement in pain and function that outweighs risks to patient safety.

Nonpharmacologic therapies and nonopioid medications include:

- Nonopioid medications such as acetaminophen, ibuprofen, or certain medications that are also used for depression or seizures
- Physical treatments (eg, exercise therapy, weight loss)
- Behavioral treatment (eg, CBT)
- Interventional treatments (eg, injections)


DISCUSS RISKS AND BENEFITS

pharmacologic therapy, as appropriate.

Before starting and periodically during opioid therapy, clinicians should discuss with patients known risks and realistic benefits of opioid therapy and patient and clinician responsibilities for managing therapy.

Higher Dosage, Higher Risk.

Higher dosages of opioids are associated with higher risk of overdose and death—even relatively low dosages (20-50 morphine milligram equivalents (MME) per day) increase risk. Higher dosages haven't been shown to reduce pain over the long term. One randomized trial found no difference in pain or function between a more liberal opioid dose escalation strategy (with average final dosage 52 MME) and maintenance of current dosage (average final dosage 40 MME).



WHY IS IT IMPORTANT TO CALCULATE THE TOTAL DAILY DOSAGE OF OPIOIDS?

Patients prescribed higher opioid dosages are at higher risk of overdose death.

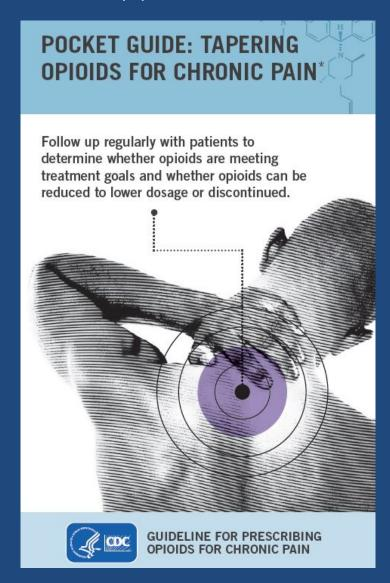
In a national sample of Veterans Health Administration (VHA) patients with chronic pain receiving opioids from 2004–2009, **patients who died** of opioid overdose were prescribed an average of **98 MME/day**, while **other patients** were prescribed an average of **48 MME/day**.

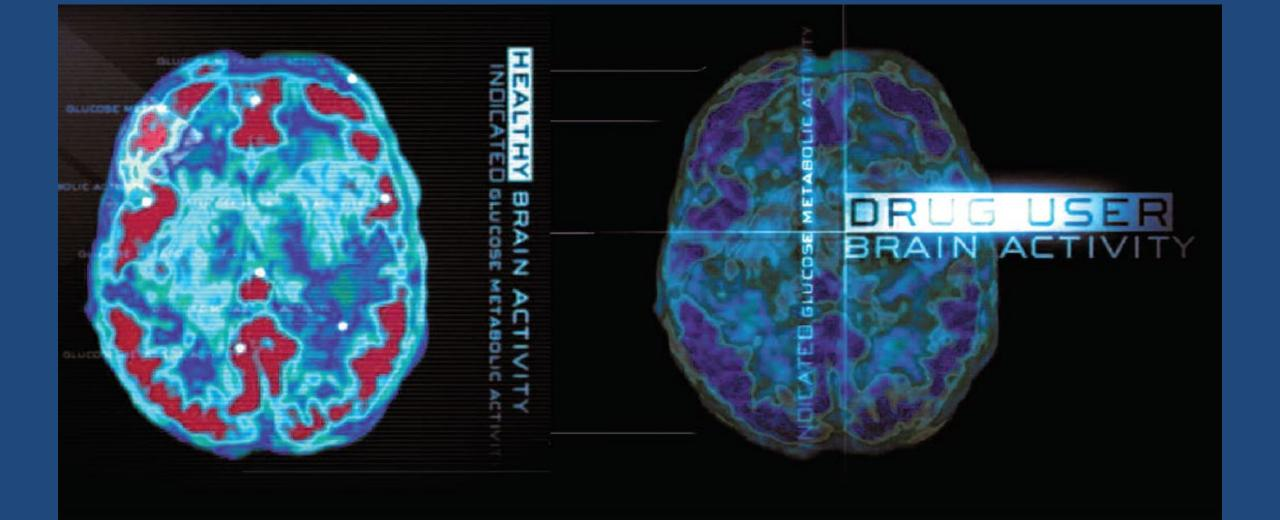
Calculating the total daily dose of opioids helps identify patients who may benefit from closer monitoring, reduction or tapering of opioids, prescribing of naloxone, or other measures to reduce risk of overdose.

Evidence-Based Prescribing Practices

Badu et al. NEJM 2019;380:2246-2255; Chou et al. Ann Intern Med. 2015;162(4):276-86

- Evidence is insufficient to determine the effectiveness of long-term opioid therapy for improving chronic pain and function. Evidence supports a dose-dependent risk for serious harms.
- Avoid dose escalation co-prescribe naloxone
- Decrease other sedating medications
 - Benzodiazepines—27% vets receiving both opioids and benzos, overdose death rate nearly 4 times as high as those not receiving both (Park, BMJ, 2015)
 - Muscle relaxants, Gabapentinoids, and CNS depressants
- Taper from high doses
- Wean off opioids
- Transition to medication-based treatment





"Drug addiction is a brain disease that can be treated."

Nora D. Volkow, M.D. Director National Institute on Drug Abuse

Similar to Management of Diabetes or HIV

- No cure
- Goal is to prevent acute and chronic complications
- Individualized treatment plans and goals
- Treatment includes:
 - Medication
 - Lifestyle changes
 - Regular monitoring for complications
 - Behavioral support



Medication-Based Treatment

https://www.samhsa.gov/medication-assisted-treatment/treatment

 Medication-Based Treatment is the use of medications, in combination with counseling and behavioral therapies, to provide a "whole-patient" approach to the treatment of substance use disorders.

 Research shows that a combination of medication and therapy can successfully treat these disorders, and for some people struggling with addiction, MBT can help sustain recovery.

Chronic, Treatable, Relapsing Brain Disorder

Methadone **Buprenorphine Naltrexone** Full agonist: Partial agonist: Antagonist: generates effect generates limited effect blocks effect

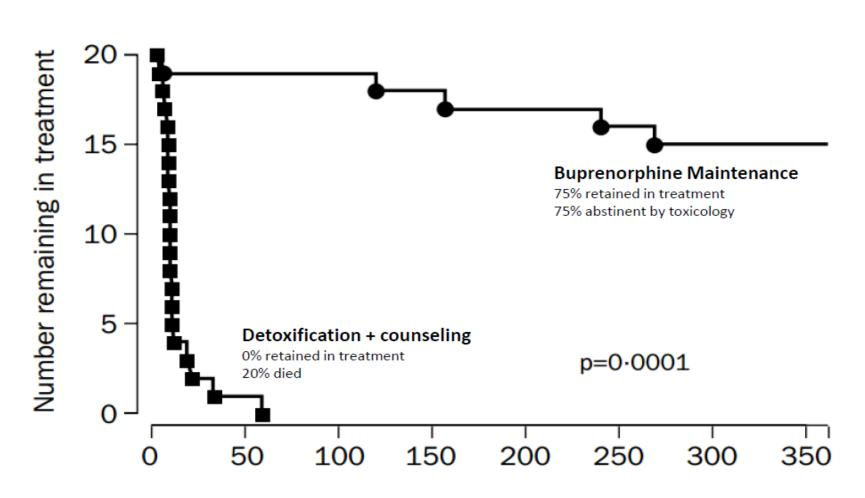
| Characteristic | Methadone | Buprenorphine | Naltrexone |
|-----------------|--|--|---|
| Brand Names | Dolophine, Methadone | Subutex, Suboxone, Zubsolv | Depade, ReVia, Vivitrol |
| Class | Agonist | Partial agonist, tight affinity for mu receptor. Produces diminished response even with full occupancy | Antagonist |
| Use and effects | Oral daily | Oral/sublingual daily. Often co-formulated with Naloxone to deter injection use | Oral or injection |
| Advantages | High strength and efficacy as oral dose, slows brain uptake and reduces euphoria | Adherence results in decreased mortality. Waiver is required to prescribe for OUD—8 hours training for physicians. | Not addictive, no sedation or dependence. Depot injection—Vivitrol— eliminates need for daily dosing. |
| Disadvantages | Available through approved outpatient treatment programs. Daily visits required. | Subutex abuse liability. Suboxone diminishes risk by including naloxone—which causes W/D if injected. | Initiation requires 7-day abstinence. Lofexidine approved for 14 days to mitigate withdrawal |

3 - no te

Abstinence vs Medication-Based Treatment

- Research shows that staying in recovery and avoiding relapse for at least a year is more than twice as likely with medications and counseling as without them.
 - https://www.samhsa.gov/medication-assisted-treatment/treatment
- Currently, there is limited access to MBT:
 - Too few addiction recovery specialists;
 - Insurance coverage is limited
 - Abstinence treatment center and 12-step programs do not support idea that a person with an OUD can recover by drug substitution.

Medication Treatment Improves Retention, Abstinence, Survival



Time from randomisation (days)

Kakko et al. Lancet. 2003 Feb 22;361(9358):662-8

Original Investigation

Emergency Department-Initiated Buprenorphine/Naloxone Treatment for Opioid Dependence A Randomized Clinical Trial

Gail D'Onofrio, MD, MS; Patrick G. O'Connor, MD, MPH; Michael V. Pantalon, PhD; Marek C. Chawarski, PhD; Susan H. Busch, PhD; Patricia H. Owens, MS; Steven L. Bernstein, MD; David A. Fiellin, MD

- Of 329 opioid-dependent patients treated at an ED:
 - 78% in the buprenorphine group
 - 45% in the brief intervention group
 - 37% in the referral group
- were engaged in addiction treatment on the 30th day after randomization.

D'Onofrio et al. JAMA. 2015;313(16):1636-1644

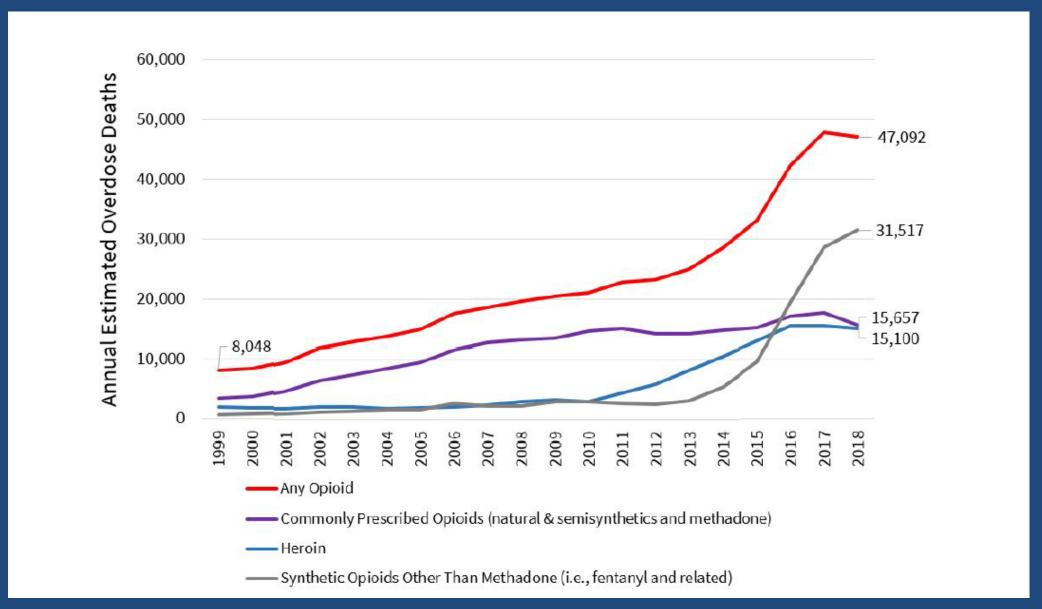


Using Hospitalization as a Reachable Moment

- Initiating methadone in hospital:
 - 82% present for follow-up addiction care
- Initiating buprenorphine vs detox:
 - Bupe: 72.2% enter into treatment after discharge
 - Detox: 11.9% enter treatment after discharge

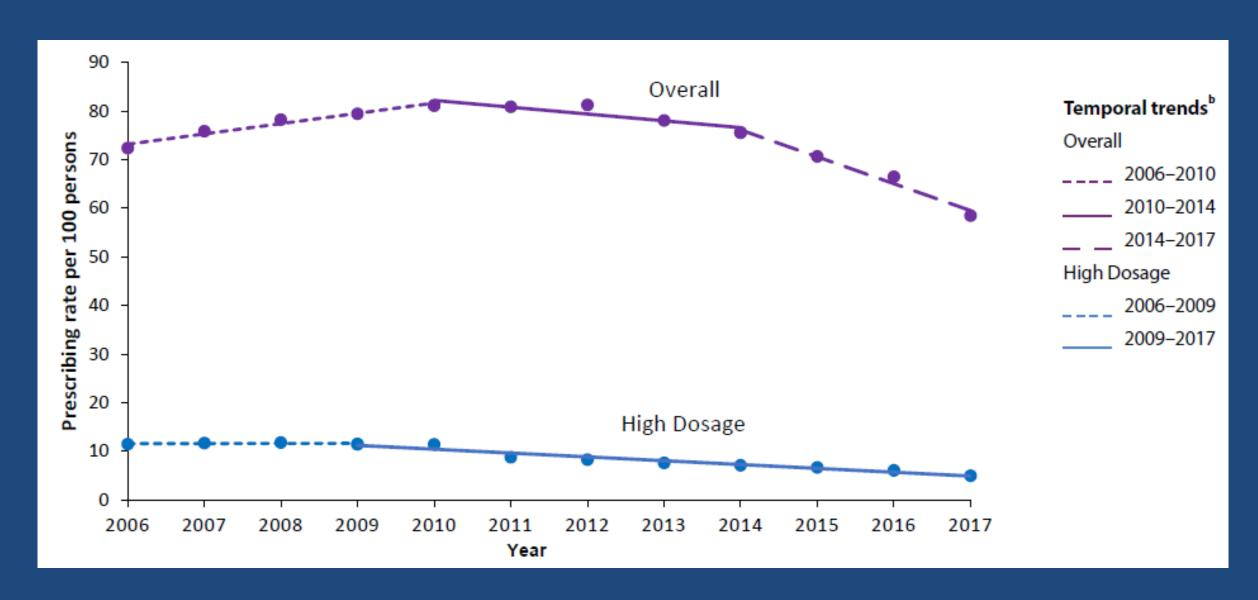
U.S. Opioid Overdose Deaths, 1999 to 2018

National Center for Health Statistics WONDER (1999-2016) and Provisional Drug Overdose Death Counts (2017-2018), National Vital Statistics System, Mortality



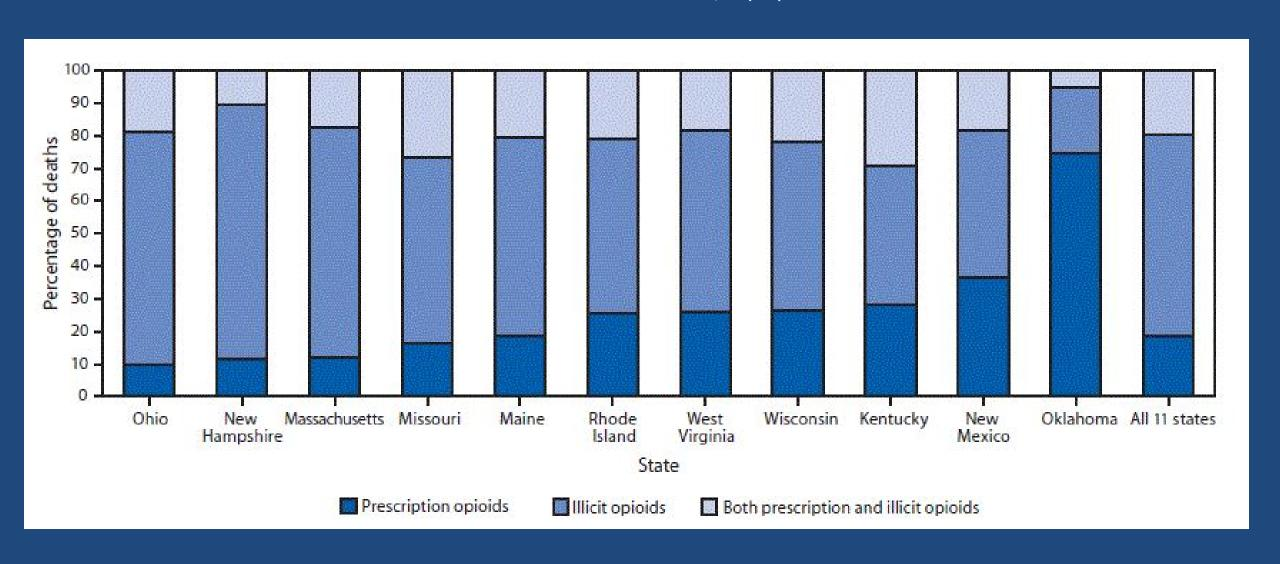
Annual Prescribing Rates, U.S. 2006-2017

CDC Annual Surveillance Report of Drug-Related Risks and Outcomes (August 31, 2018)



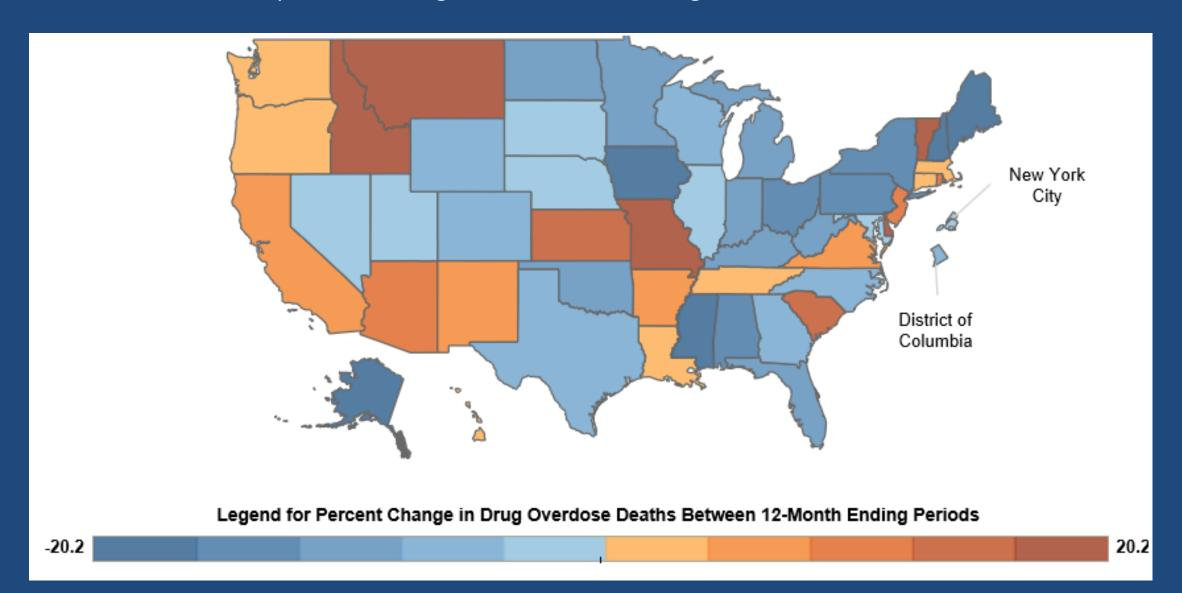
Proportion of Opioid Overdose Deaths: 11 States

July 1, 2016—June 30, 2017
Mattson CL et al. MMWR. 2018;67(34):945-951



Percent Change in 12-month Drug OD Deaths—2018-2019

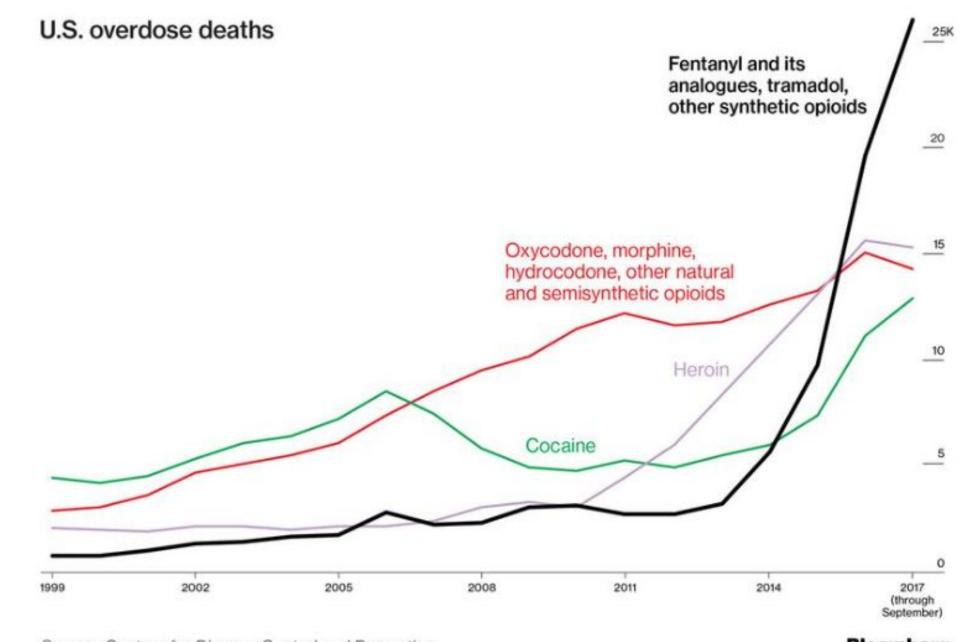
https://www.cdc.gov/nchs/nvss/vsrr/drug-overdose-data.htm



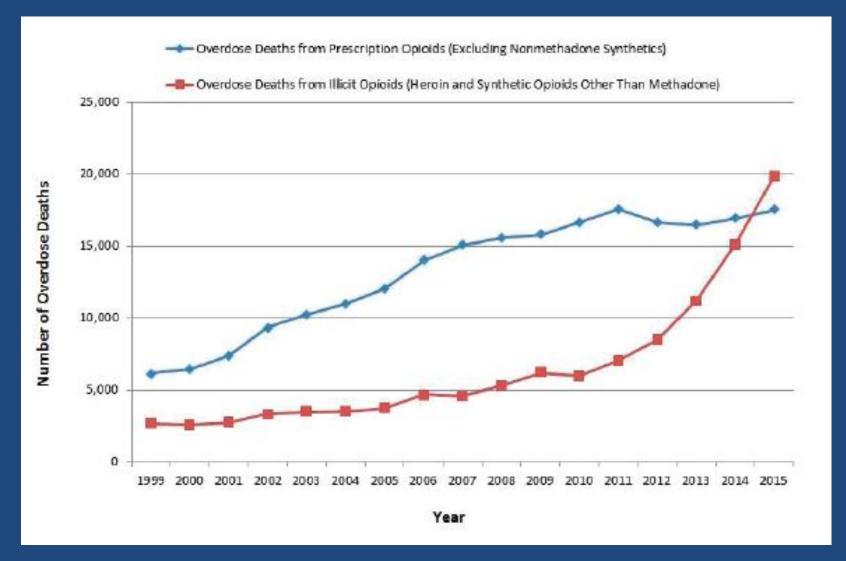
Illicit Epidemic

- Fentanyl 50X to 100X more potent than morphine.
 - 4 mg can be fatal
 - Low-dose ASA = 81 mg
 - If you were to cut that tablet into 324 pieces, one of the pieces = ¼ milligram
- From 2013 to 2017, the number of opioid-involved overdose deaths (opioid deaths) in the United States increased 90%, from 25,052 to 47,600.* This increase was primarily driven by substantial increases in deaths involving illicitly manufactured fentanyl (IMF) or fentanyl analogs† mixed with heroin, sold as heroin, or pressed into counterfeit prescription pills





Is Licit or Illicit Use Driving the Epidemic?



• National Academies of Sciences, Engineering, and Medicine. 2017. *Pain management and the opioid epidemic: Balancing societal and individual benefits and risks of prescription opioid use*. Washington, DC: The National Academies Press. doi: https://doi.org/10.17226/24781.

History of U.S. Fentanyl Outbreaks

| Aspect | Previous Outbreaks | Today's Outbreak |
|--------------|---|--|
| Location | Generally localized | Not localized, although there is regional variation |
| Duration | Generally short; only one lasted more than two years | Nearly six years |
| Chemicals | Fewer analogs; no reports of super-potent opioids (e.g., carfentanil) | Fentanyl dominates, but there are many analogs and super- potent opioids |
| Source | Often labs in the United States, with one exception | Almost all is imported, mostly from China and Mexico |
| Distribution | Limited, although two employed traditional illicit market actors | More widespread; both traditional illicit market actors and mail or internet order |
| Sold as | Often heroin, although some noted it showing up in cocaine | Heroin and prescription pills, but an increasing share of cocaine and psychostimulant overdoses mention synthetic opioids |

Surge Factors in Recent Fentanyl Use

Pardo B et al. Future of Fentanyl and Other Synthetic Opioids, RAND (2019)

- Production location switched from U.S. to China & Mexico
 - Suppliers can avoid U.S. law enforcement.

- Adapted to e-commerce over the Internet
 - Online dissemination of easier synthesis methods unlike earlier where production was limited to a few capable chemists.
 - Potency allows small amounts to be shipped direct to buyer for small fee.
 - International package delivery allows suppliers to bypass traditional drug distribution networks.

Supplier Decisions, Not User Demand

Pardo B et al., The Future of Fentanyl, RAND (2019)

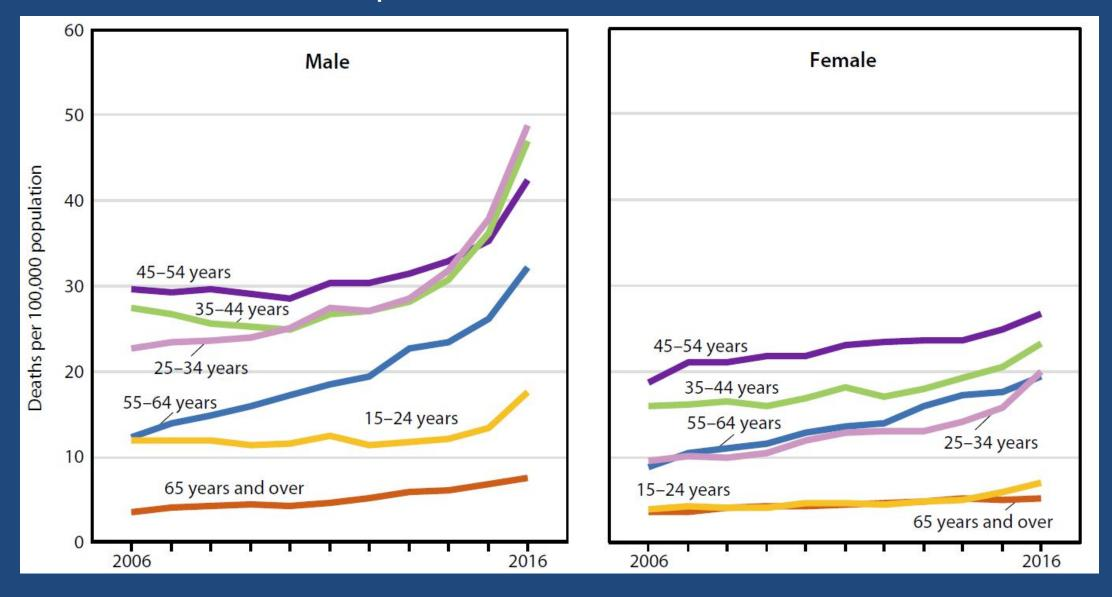
- Previous drug overdose epidemics were spurred by growing demand from users, but fentanyl appears to be a supplier-led issue
 - Surge primarily involves an adulterant, drug users do not seek fentanyl by name.

- Fentanyl is not a drug of initiation; it penetrates the market when suppliers embrace it
 - Few users are looking for fentanyl (initially)
 - Shorter duration, lethality, and unpredictability

Opioids and the American Workforce

95% of Overdose Deaths in Working Age People

U.S. Opioid Overdose Deaths: 2006—2016



Occupational Perspectives

- Industry & Occupation
 - Workers' compensation data
 - Public health data

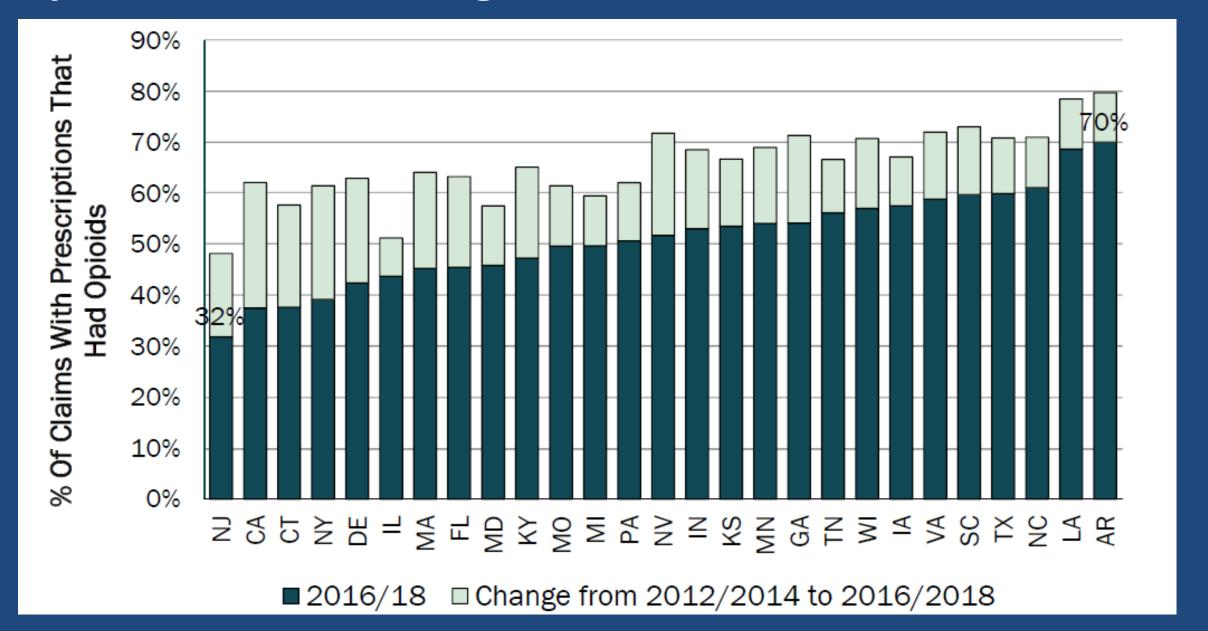
- Harm Reduction in the Workplace
- First responders
- Recovery supported workplaces
- Drug-free workplaces

Opioid Dispensing in Workers' Compensation

WCRI, December 2018

- Workers in *mining and construction* more likely to receive opioids than workers in other industries and on a longer term basis and at higher doses.
- Workers in small firms were more likely to receive opioids compared to larger firm workers.
- Workers in *counties with higher opioid dispensing rates* and workers in rural counties were more likely to receive opioids.
- Workers with neurologic spine pain were more likely to receive high-dose and longer term opioids, whereas workers with fractures or carpal tunnel who received opioids did not frequently receive then on a chronic basis or at high doses.
- Workers **age 40 or more** were more likely than younger workers to receive opioids.

Opioid Claims Still High, But Reduced in Most States



Chronic Opioid Use and Weaning Study

California Workers' Compensation Insurance Rating Bureau

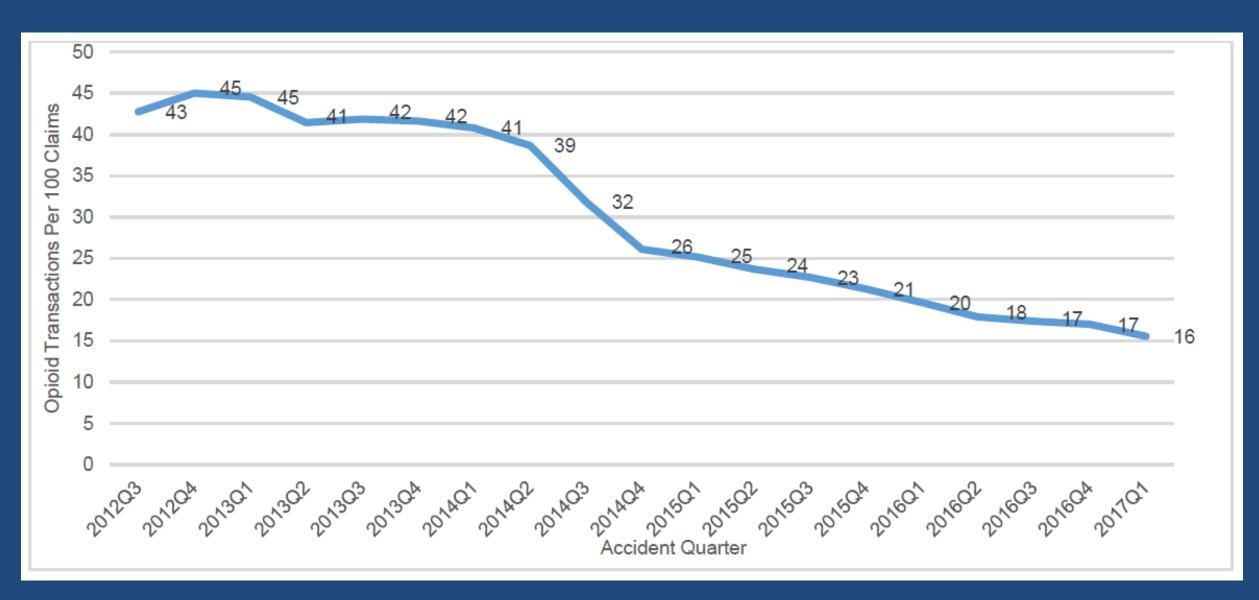
- Many states have taken steps to address opioid use
- CA study analyzed injured workers who were chronic opioid users and weaned
 off of opioids completely and injured workers who did not wean off of opioids.
 - Chronic opioid claimants = workers with prescribed opioids of 50 MME or greater per day for at least 3 consecutive months within the first two years from the date of injury.
 - Weaning was defined as the process of gradual reduction in opioid use after chronic opioid status was achieved.

Results

- Injured workers reached 50 MME in median of 11 months after injury
- Mean weaning time = 8 months
- Cost of claims with opioid use nine times average cost of claims

Opioids Transactions per 100 Claims

https://www.wcirb.com/sites/default/files/documents/study_of_chronic_opioid_use_and_weaning_ca_wc.pdf



Industry and Occupation Data

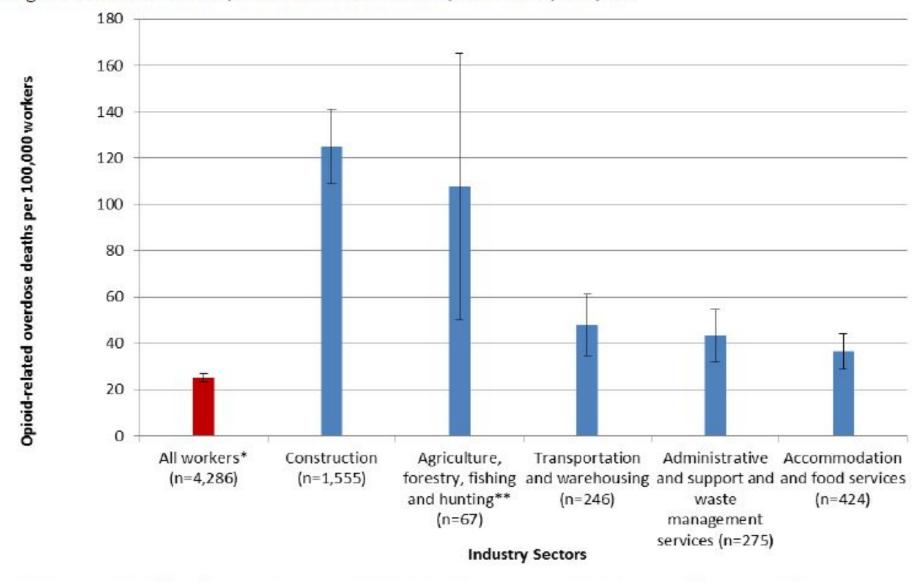


Opioid-related Overdose Deaths in Massachusetts by Industry and Occupation, 2011-2015

Summary and Key Findings

- Construction and extraction workers had both a high rate (150.6 deaths per 100,000 workers) and a high number of opioid-related overdose deaths (n=1,096).
- Opioid-related death rate for those employed in construction and extraction occupation was six times the average rate for all Massachusetts workers (25.1).
- Construction and extraction workers accounted for more than 24% of all opioid-related deaths among the working population (n=4,302).

Figure 1. Industry sectors with opioid-related overdose death rates significantly higher than the average rate for all workers, Massachusetts workers, 2011-2015, n=4,302

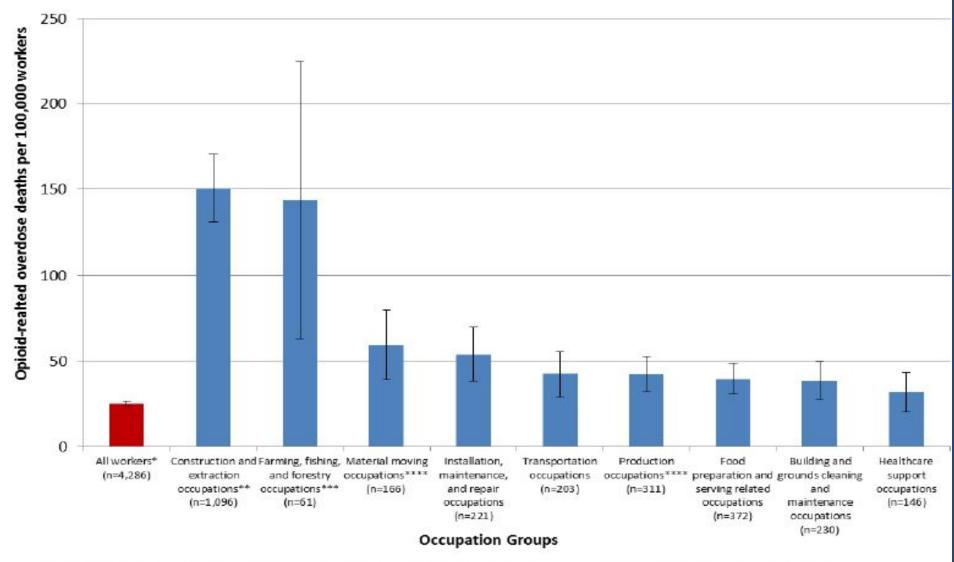


^{*} This category excluded 16 deaths among those working in the military or military specific occupations due to lack of denominator information ** 67.2% of these deaths occurred among workers employed in fishing occupations.

Numerator source: Occupational Health Surveillance Program, 2011-2015

Denominator source: American Community Survey, 2011-2015

Figure 2. Occupation groups with opioid-related overdose death rates significantly higher than the average rate for all workers, Massachusetts workers, 2011-2015, n=4,302



^{*} This category excluded 16 deaths among those working in the military or military specific occupations due to lack of denominator information.

** At least 97.0% of these deaths occurred among workers employed in construction occupations.

Numerator source: Occupational Health Surveillance Program, 2011-2015

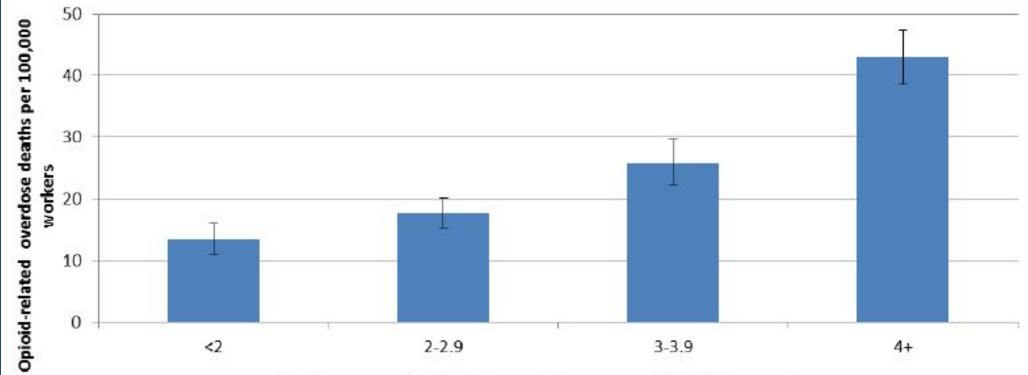
Denominator source: American Community Survey, 2011-2015

^{*** 73.8%} of these deaths occurred among workers employed in fishing occupations.

^{****} This category excludes 1 death among a worker employed in the military industry.

Opioid-Related Overdose Deaths and Number of Occupational Injury and Illnesses

Figure 4. Rate of opioid-related overdose deaths among Massachusetts workers by industry-specific injury and illness rate category, 2011-2015, n=4,302*



Number occupational injuries and illnessses per 100 full-time workers

Numerator source: Occupational Health Surveillance Program, 2011-2015

Denominator source: Bureau of Labor Statistics, MA Survey of Occupational Injuries and Illnesses, industry, 2015

^{*} The figure excludes 16 deaths among those working in the military or military specific occupations and 29 deaths with unknown industry, which lacked corresponding denominators.

NIOSH Investigation of Responders Incidents

https://www.cdc.gov/niosh/topics/opioids/fieldinvestigations.html

 Reports of responders experiencing "adverse health effects" during opioid overdose victim incidents

- Health effects are NOT classic opioid overdose symptoms and signs such as apnea, cyanosis, constricted pupils may not occur:
 - Responders report feeling "unwell," "nauseous," "lightheaded, "dizzy," "feeling like I was going-down"

Some responders given naloxone at the scene with variable responses.

Are these "mixed drug" effects?

First Responder Guidance

- Interagency group under the direction of the National Security Council.
- Actions first responders can take to protect themselves from exposure.
- Actions first responders can take when exposure occurs.
- Actions first responders can take when they or their partners exhibit signs of intoxication.

FENTANYL

SAFETY RECOMMENDATIONS FOR FIRST RESPONDERS

- For the purposes of this document, fentanyl, related substances, and synthetic opioids (herein after referred to as fentanyl*) includes fentanyl analogues (e.g., acetylfentanyl, acrylfentanyl, carfentanyl, turanylfentanyl), novel synthetic opioids (e.g., U-47700), and other drugs that may be laced with these substances.
- ▶ The abuse of drugs containing fentanyl† is killing Americans. Misinformation and inconsistent recommendations regarding fentanyl have resulted in confusion in the first responder community.
- You as a first responder (law enforcement, fire, rescue, and emergency medical services (EMS) personnel) are increasingly likely to encounter fentanylit in your daily activities (e.g., responding to overdose calls, conducting traffic stops, arrests, and searches).
- This document provides scientific, evidence-based recommendations to protect yourself from exposure.

WHAT YOU NEED TO KNOW

- Fentanyl[†] can be present in a variety of forms (e.g., powder, tablets, capsules, solutions, and rocks).
- > Inhalation of airborne powder is MOST LIKELY to lead to harmful effects, but is less likely to occur than skin contact.
- > Incidental skin contact may occur during daily activities but is not expected to lead to harmful effects if the contaminated skin is promptly washed off with water.
- Personal Protective Equipment (PPE) is effective in protecting you from exposure.
- Slow breathing or no breathing, drowsiness or unresponsiveness, and constricted or pinpoint pupils are the specific signs consistent with fentanyl intoxication.
- Naloxone is an effective medication that rapidly reverses the effects of fentanyl[†].

To protect yourself from exposure

- Wear gloves when the presence of fentanyl† is suspected.
- AVOID actions that may cause powder to become airborne.
- Use a properly-fitted, NIOSHapproved respirator ("mask"), wear eye protection, and minimize skin contact when responding to a situation where small amounts of suspected fentanyl† are visible and may become airborne.
- Follow your department guidelines if the scene involves large amounts of suspected fentanyl† (e.g., distribution/storage facility, pill milling operation, clandestine lab. gross contamination, spill or release).

When exposure occurs

- Prevent further contamination and notify other first responders and dispatch.
- Do not touch your eyes, mouth, nose or any skin after touching any potentially contaminated surface.
- Wash skin thoroughly with cool water, and soap if available. Do NOT use hand sanitizers as they may enhance absorption.
- Wash your hands thoroughly after the incident and before eating, drinking, smoking, or using the restroom.
- If you suspect your clothing, shoes, and PPE may be contaminated, follow your department guidelines for decontamination.

If you or other first responders exhibit

- Slow Breathing or No Breathing
- Drowsiness or Unresponsiveness
- Constricted or Pinpoint Pupils
- Move away from the source of exposure and call EMS.
- Administer naloxone according to your department protocols. Multiple doses may be required.
- If naloxone is not available, rescue breathing can be a lifesaving measure until EMS arrives. Use standard basic life support safety precautions (e.g., pocket mask, gloves) to address the exposure risk.
- If needed, initiate CPR until EMS arrives.





















take

- American College of Medical Toxicologists
 Support From: American Industrial Hydrene Association
- International Association of Fire Chiefs International Association of Fire Fighters
- Major County Shariffs of America
- National Alliance of State Drug
- National Association of County and City Health Officials
- National Association of EMS Physicians
- Police Executive Research Forum

National HDTA Directors Association

National Narcotic Officers' Associations' Coalition

Naloxone Availability & Use In The Workplace

https://www.cdc.gov/niosh/docs/2019-101/default.html

Using Naloxone to Reverse Opioid Overdose in the Workplace: Information for Employers and Workers

Introduction

Opioid misuse and overdose deaths from opioids are serious health issues in the United States. Overdose deaths involving prescription and illicit opioids doubled from 2010 to 2016, with more than 42,000 deaths in 2016 [CDC 2016a]. Provisional data show that there were more than 49,000 opioid overdose deaths in 2017 [CDC 2018a]. In October 2017, the President declared the opioid overdose epidemic to be a public health emergency.

Naloxone is a very effective drug for reversing opioid overdoses. Police officers, emergency medical services providers, and non-emergency professional responders carry the drug for that purpose. The Surgeon General of the United States is also urging others who may encounter people at risk for opioid overdose to have naloxone available and to learn how to use it to save lives [USSG 2018].

The National Institute for Occupational Safety and Health



Photo by @Thinkstock

(NIOSH), part of the Centers for Disease Control and Prevention (CDC), developed this information to help employers and workers understand the risk of opioid overdose and help them decide if they should establish a workplace naloxone availability and use program.

Recovery Supported Employment

- Education and awareness of drug use among workers
- Counseling for scheduled and on-demand recovery support, including tele-counseling in secure room at the worksite
- Peer support groups built into daily schedule
- Support for medication-based treatment
- Onsite drug testing as part of a recovery program
- No automatic termination of employment

WORKPLACE SOLUTIONS

From the National Institute for Occupational Salety and Health

Medication-Assisted Treatment for Opioid Use Disorder

Summary

The opinial revenience epidemic communicato chain lines across the country with a record 17,600 courses dealers in 2017. Ohio number represents 67,6% of the 70,207 secretore deaths from all drags? JUDG 100 tol. Many American new die course year those drug countdoors than inmotor valida crudes (CDC 2016). The other to taking an expectably devocating hill on unchain parts of the U.S. work fines. High rates of optical orientees. disable base secured in industries with high injury rates and physically demand: ing working conditions such as ourstruction, mining, or foling [Monachosens Department of Public Health 2008; CDC 20063. Centain job factors such as high tels domends, tels measures, and Lack of control over tasks have also been helted to restord our I Cored-Rt McChart. et al. 2017). Mishatter resided leadment (MACE) (about houses no mode attenbased treatment?) has been shown to be efficiency for more excelle with reducid one disorder HOLGERY STEEL Market. al Academics of Sciences, Engineering, and Modicine 200.9), In addition to peo-JAM toods sequended broats MAT. this document periodic information for conditions, wishing to point or marger? series with opicial assolitowics.

Background

Challenges related to prescription drug misuse, illicit drug use, and addiction. offert indicated workers, there feets he, and both large and small businessos. In a 2017 Matural Safety Council survey, 70% of employee reported suffering the negative efforts of prostriptions drug misses; noting positive drug tests, absentivelyes, injuries, acoldents, and overdence Dienesses 2017. In 2013, the total ILS control control prescription optoid use disorder (OUTO) and overdence serve 100 follows. Of these, about \$2.8 billion was fee treatment Dienesse et al. 2016.)

In 2014, individuals with inscenance coverage received \$2.0 billion in sertions for treatment of opioid addiction and ever-disc, distancts incorrase from \$0.3 billion in 2008 Bosed on claims data from large ampliqued. Of that \$2.6 billion, \$1.5 billion was fee empations treatment, \$0.1 million was fee impation case, and \$4.05 million was for pre-cipiton drup [Contral 2018]. Employers may save up to RI,607 per worksr annually (based on 2003-2004 data) by getting workers into treatment (MMC et al. 2006, NO RC).

Despite those inclings, 80% of individuals in need of incutency for a substance or disorder in 2016 did not movie treatment [CB 150, 2617]. Miking modication whole treatment (CB 150, 2617). Miking modication—about treatment (CB 150, CB 15

Treatment

What is medicationassisted treatment (MAT)?

MAT was medications approved by the U.S. Food and Drug Administration (FDA) in combination with commelting and behavioral therapies to tend Octaiorobian missue of debut ovarciption

The What Fourse Council of Extractic Solutions (EE) 2017] estimated the recommendation that the destination of the property integration of the council solutions of the solution for the property in the council solution of t



[&]quot;High that many organic recomment the term," multivation based transment," or MIII instead in MIII. The change in mannerables adjace and with the premise in COCI or a stress in durable for which medications are final time bendiness soften an integral part of a general surgicion softened plant other compositions on temporary and on the part or recovery prosent dispositions of final most in Department, and Relations (2014).

Drug-Free Workplace Act of 1988

- Requires some federal contractors and all federal grantees to agree to provide drug-free workplaces as precondition of receiving federal dollars
- Gave impetus to widespread workplace urine drug testing regimens in the private sector
- Evidence that drug testing uniformly decreases workplace injuries and deters drug use remains unconfirmed.
- Cannabis legalization has some employers abandoning drug testing.
 - Fully legal (11 states and DC) and decriminalized in 15 states and VI

Public Health Interventions

Prescribing and Dispensing
Safe Injection Sites
Research

Prescription Drug Monitoring Programs

- State-run Programs
 - Collect and distribute data about the prescription and dispensation of federally controlled substances.
- Pharmacies dispensing controlled substances and prescribers—pharmacy monitoring programs
 - Required to register with their respective state PMPs
 - Report dispensation of prescriptions to online database.
- All states and the District of Columbia have the drug monitoring databases:
 - Fewer than five require their use; and
 - Less than 20% doctors use the databases when it is not required.

Electronic Prescribing

 Computer-based electronic generation, transmission and filling of a medical prescription, connects the patient, the providers and the dispensers. Helps prevent prescription fraud and drug diversion.

Federal

 Prescriptions for all controlled substances covered under Medicare Part D must be transmitted electronically beginning on January 1, 2021, with a few exceptions

States:

- New York (3/27/2016) for all prescriptions.
- Maine (7/1/2017) for all controlled substances.
- Pennsylvania (10/24/2019) for all controlled substances.
- Michigan (1/1/2020) for all prescriptions.
- Texas (1/1/2021) for all controlled substances.
- Indiana (1/1/2021) for all controlled substances.

E-Prescribing—2018 Legislation

- In 2018, eight more **states** passed mandates--Arizona, California, Iowa, Massachusetts, New Jersey, Oklahoma, Pennsylvania and Tennessee—bringing the total number of **states** with EPCS **mandates** to 15.
- California Assembly Bill 2789 will require all health care practitioners who issue prescriptions to prescribe medication electronically and requires that all prescriptions for controlled substances be transmitted electronically (with some exceptions) by January 1, 2022.
- Bill also mentions not following the law will be grounds for disciplinary action.

Selected Public Health Measures: Harm Reduction

Drug Testing Sites

- Testing for fentanyl contamination
- Based on a Vancouver, Canada model
 - Only 1% of visits resulted in a drug check, but 80% were positive for fentanyl
 - Karamouzian et al. *Harm Reduc J*.2018;15:46-52.

Supervised Injection Sites

- Observation prevents unattended overdoses
- Relieves first responder and first receiver burden

Fight Drug Abuse, Don't Subsidize It

Americans struggling with addiction need treatment and reduced access to deadly drugs. They do not need a taxpayer-sponsored haven to shoot up.

Aug. 27, 2018

By Rod J. Rosenstein

Mr. Rosenstein is the deputy attorney general of the United States.

Supervised Injection Sites: Philadelphia

https://www.nytimes.com/2019/10/02/us/injection-safehouse-philadelphia-ruling.html

- October 2, 2019, Federal judge rules that a provision of the Controlled Substance Act did not apply to *Safehouse*, in part because the nonprofit group's goal "is to reduce drug use, not facilitate it."
- Congress was not trying to outlaw the facilities proposed by Safehouse when it passed what has commonly been referred to as the act's "crack house" provision in 1986.

Philadelphia Supervised Injection Site Wins Legal Fight Against Justice Department

A plan to create a space where people can inject heroin and other drugs under medical supervision does not violate a federal law intended to crack down on drug houses, a federal judge ruled.

• U.S. Department of Justice will appeal.

Research

Volkow & Collins. NEJM 2017;377:391-394

Overdose Prevention and Reversal

- Stronger opioid antagonist formulations
- Phrenic nerve stimulation devices
- Technologies for auto-injection of naloxone

Treatment of OUDs

- Vaccines against opioids to prevent brain entry
- Monoclonal antibodies against synthetic opioids
- Clinical trials of lofexidine (controls withdrawal symptoms)

Treatment of Chronic Pain

- Drugs targeting the endocannabinoid system
- Nonpharmacologic approaches (rTMS)
- Drugs that target other opioid receptors than mu-receptor



HEALTH RESEARCH AND DEVELOPMENT TO STEM THE OPIOID CRISIS: A NATIONAL ROADMAP

A Report by the

FAST TRACK ACTION COMMITTEE ON HEALTH SCIENCE AND TECHNOLOGY RESPONSE TO THE OPIOID CRISIS

COMMITTEE ON SCIENCE

of the

NATIONAL SCIENCE & TECHNOLOGY COUNCIL

October 2019

Future

Worse Before Better

Pardo B et al., Future of Fentanyl and Other Synthetic Opioids, RAND (2019)

- Synthetic opioids is not yet national epidemic.
- Synthetic opioids now appear in counterfeit prescription meds for other opioids or other drugs—increasing risk of overdose to unsuspecting buyers.
- Fentanyl is not the most potent of synthetic opioid.
 - In 2017, Ohio saw surge in deaths from carfentanil
 - Some analogues have higher affinity for mu receptors, requiring higher doses of naloxone for overdose reversal
- Synthetic opioids appear in 50% of postmortems involving cocaine, heroin, and methamphetamine.
 - Stimulant users are not opioid tolerant, increasing risk of opioid overdose

Take Home Messages

- Overdose deaths are the leading cause of death for Americans under age 50—mostly from synthetic opioids.
- Prescribing rates suggest physicians are responding to the prescription-related opioid overdose epidemic.
- Illicit use of synthetic opioids may be a stronger driver of the U.S. drug epidemic than the prescription-related opioid use epidemic.
- Opioid use disorder is a chronic, treatable, but relapsing brain disorder.
- Medications are the cornerstone of effective treatment and can be provided in primary care, in emergency rooms, and during hospitalization.
- Attention should be paid to work and occupation as risk factors for opioid use disorder.

- Ahmed FB et al. Provisional drug overdose death counts. National Center for Health Statistics, 2018.
- Al-Hasani, R. et al. Molecular mechanisms of opioid receptor-dependent signaling and behavior. Anesthesiology. 2011; 115(6): 1363–1381.
- Alpert, A et al. Supply-Side Drug Policy in the Presence of Substitutes: Evidence from the Introduction of Abuse-Deterrent Opioids. American Economic Journal: Economic Policy 2018, 10(4): 1–35.
- American Association of Poison Controls Centers. 2016 Annual Report.
 https://aapcc.s3.amazonaws.com/pdfs/annual_reports/12_21_2017_2016_Annua.pdf
- Babu, K et al. Prevention of opioid overdose. NEJM. 2019;380:2246-2255.
- Birnbaum, H. et al. Societal costs of prescription opioid abuse, dependence, and misuse in the United States. Pain Medicine.
 2011;12(4): 657–667.
- Center for Behavioral Health Statistics and Quality (CBHSQ). 2015 National Survey on Drug Use and Health: Detailed Tables.
 Rockville, MD: Substance Abuse and Mental Health Services Administration; 2016.
- Center for Disease Control and Prevention. Guidelines for Prescribing Opioids for Chronic Pain. MMWR. Recommendations and Reports. March 18, 2016;65(1):1–49.
- Centers for Disease Control and Prevention. 2018 Annual Surveillance Report of Drug-Related Risks and Outcomes United States. Surveillance Special Report. Centers for Disease Control and Prevention, U.S. Department of Health and Human Services. Published August 31, 2018.

- Chang AK et al. Effect of a single does of oral opioid and non-opioid analgesics on acute extremity pain in the emergency department. JAMA. 2017;318(17):1661-1667.
- Cheng M et al. Comparison of opioid-related deaths by work-related injury. AJIM. 2013;56(3):308-316.
- Chou et al. Management of suspected opioid overdose with Naloxone in out-of-hospital settings. *Annals Internal Medicine*. 2017;167:867-875.
- Chou et al. The effectiveness and risks of long-term opioid therapy for chronic pain: a systematic review. *Ann Intern Med*. 2015 Feb 17;162(4):276-86.
- Compton WM et al. Relationship between nonmedical prescription-opioid use and heroin use. *NEJM*. 2016;374(2):154-163.
- Connery, HS. Medication-assisted treatment of opioid use disorder: review of the evidence and future direction. *Harv Rev Psychiatry* 2015;23(2)63-75.
- Dembe A et al. Opioid use and dosing in the workers' compensation setting. A comparative review and new data from Ohio. *AJIM*. 2012;55(4):313-324.
- D'Onofrio et al. ED Initiated buprenorphine/naloxone treatment for opioid dependence: a randomized clinical trial. *JAMA*. 2015;313(16):1636-1644.
- Dowell, D. et al. CDC Guideline for Prescribing Opioids for Chronic Pain United States, 2016. MMWR Recomm Rep 2016;65(No. RR-1):1–49.

- Dowell D. Underlying factors in drug overdose deaths. *JAMA*. 2017;318(23):2295-2296.
- Erickson CK. *The Science of Addiction: From Neurobiology to Treatment*. 2nd Edition. 2018.
- Evans et al. How the reformulation of oxycontin ignited the heroin epidemic. Rev Econ Stats. 2019;101(1):1-15.
- Franklin GM et al. Early opioid prescription and subsequent disability among workers with back injuries. Spine. 33(2):199-204.
- Gladden RM. Changes in Opioid-Involved Overdose Deaths by Opioid Type and Presence of Benzodiazepines, Cocaine, and Methamphetamine 25 States, July–December 2017 to January–June 2018 MMWR. 2019; 68(34):737-744.
- Guy GP et al. Vital signs: changes in opioid prescribing in the U.S., 2006-2015. MMWR. 2017;66(26):697-704.
- Halford B. Looking beyond opioids for safer pain relief. CEN/ACS. November 13, 2017.
- Hauser, W. et al. The opioid epidemic and the long term opioid therapy for chronic non-cancer pain revisited: A transatlantic perspective. *Pain Management*. 2016; 6(3):249-263.
- Hawkins D et al. Opioid-related overdose deaths in Massachusetts by industry and occupation, 2011–2015. Boston, MA:
 Massachusetts Department of Public Health.
- Hedegaard H et al. Drug overdose deaths in the United States, 1999-2016. NCHS Data Brief, No. 294, Dec 2017.

- Hedegaard H et al. Regional differences in the drugs most frequently involved in drug overdose deaths: United States, 2017.
 National Vital Statistics Reports; vol 68 no 12. Hyattsville, MD: National Center for Health Statistics, 2019.
- Howard J & Hornsby-Myers J et al. Fentanyls and the safety of first responders: science and recommendations. AJIM. 2018:1-7.
- Hughes, A. et al. 2016. Prescription Drug Use and Misuse in the United States: Results from the 2015 National Survey on Drug Use and Health. SAMHSA.
- Kakko J et al. 1-year retention and social function after buprenorphine-assisted relapse prevention treatment for heroin dependence in Sweden: a randomised, placebo-controlled trial. Lancet 2003. Feb 22 361(9358):662-8
- Katz, J. 2017, August 10. Short answers to hard questions about the opioid crisis. New York Times. https://www.nytimes.com/interactive/2017/08/03/upshot/opioid-drug-overdose-epidemic.html
- Katz J. 2017, June 5. Drug deaths in American are rising faster than ever. *New York Times*. https://www.nytimes.com/interactive/2017/06/05/upshot/opioid-epidemic-drug-overdose-dea
- Kiang MV et al. 2019. Assessment of changes in the geographical distribution of opioid-related mortality across the United States by opioid type. JAMA Open Network. Doi:10.1001/jamanetworkopen.2019.0040
- Kowalski-McGraw M et al. Characterizing the interrelationships of prescription opioid and benzodiazepine drugs with worker health and workplace hazards. JOEM. 2017;59;1114-1126.

- Kochanek KD et al. 2016. Mortality in the U.S., NCHS Data Brief 293. December, 2017. https://www.cdc.gov/nchs/data/databriefs/db293.pdf
- Kosten TR & George TP. Neurobiology of Opioid Dependence: Implications for Treatment. *SCI Pract Perspect.* 2002 Jul; 1(1): 13–20.
- Krueger AB. Where have all the workers gone? An inquiry into the decline of the U.S. labor force participation rate. Brookings Papers, 2017. https://www.brookings.edu/wp-content/uploads/2017/09/1_krueger.pdf
- Lipton B et al. Workers compensation prescription drug study 2013 update. Retrieved from National Council on Compensation Insurance Inc. (2013, August).
- Manchikanti, L. et al. Opioid epidemic in the United States. Pain Physician. 2012;15:ES9-ES.
- Massachusetts Department of Public Health, Occupational Health Surveillance Program (2018): Opioid-related Overdose Deaths
 in Massachusetts by Industry and Occupation, 2011-2015
- Mattick, RP. et al., Methadone maintenance therapy versus no opioid replacement therapy for opioid dependence," Cochrane Database of Systematic Reviews 3 (2009):38.
- Meier B. In guilty plea, OxyContin maker to pay \$600 million. New York Times. May 10, 2007.
 http://www.nytimes.com/2007/05/10/business/11drug-web.html

- Miroff, N. 2017, September 29. "The greatest drug fiends in the world"—an American opioid crisis in 1908. Washington Post.
 https://www.washingtonpost.com/news/retropolis/wp/2017/09/29/the-greatest-drug-fiends-in-the-world-an-american-opioid-crisis-in-1908/?utm_term
- Moran C. Marsh Risk Consulting. Opioid litigation: trends and risk management opportunities. October, 2018.
- Morano LH et al. Occupational patterns in unintentional and undetermined drug-involved and opioid-involved overdose deaths, 2007-2012. MMWR. 2018;67(33):925-930
- National Academies of Sciences, Engineering, and Medicine. 2017. Pain management and the opioid epidemic: Balancing societal and individual benefits and risks of prescription opioid use. Washington, DC: The National Academies Press.
- National Academies of Sciences, Engineering, and Medicine. 2017. Pain management and the opioid epidemic: Balancing societal and individual benefits and risks of prescription opioid use. Washington, DC: The National Academies Press.
- National Academies of Sciences, Engineering, and Medicine. 2017. Pain management and the opioid epidemic: Balancing societal and individual benefits and risks of prescription opioid use. Washington, DC: The National Academies Press. doi.org/10.17226/24781
- National Academies of Sciences, Engineering, and Medicine. 2019. Medications for opioid use disorder save lives. Washington,
 DC: The National Academies Press. doi.org/10.17226/25310
- National Safety Council. 2017. The proactive role employers can take: opioids in the workplace. http://www.nsc.org/RxDrugOverdoseDocuments/proactive-role-employers-can-take-opioids-in-the-workplace.pdf

- Nestler EJ, Hyman SE, Malenka RC. Molecular Neuropharmacology: A Foundation for Clinical Neuroscience. New York: McGraw-Hill, 2009.
- Nguyen TM. Abuse-deterrent opioids: worth the effort and cost? CEN/ACS. November 13, 2017.
- NIDA. Drugs, Brains, and Behavior: The Science of Addiction. NIH Pub No. 14-5605. July, 2014.
- NIOSH [2019]. Medication-assisted treatment for opioid use disorder. By Howard J, Cimineri L, Evans T, Chosewood LC, Afanuh S. Washington, DC: U.S. Department of Health and Human Services, Centers for Disease Control and Prevention, National Institute for Occupational Safety and Health, DHHS (NIOSH) Publication No. 2019-133, https://doi.org/10.26616/NIOSHPUB2019133external icon
- O'Hara NN. Factors associated with persistent opioid use among injured workers' compensation claimants. *JAMA Network Open*. 2018:doi:10/jamanetworkopen.2018.4050
- Pardo B et al. The Future of Fentanyl and Other Synthetic Opioids. RAND, 2019. https://www.rand.org/pubs/research_reports/RR3117.html
- Park TW et al. Benzodiazepines prescribing patterns and deaths from drug overdose among US veterans receiving opioid analgesics: casecontrol study. BMJ 2015;350:h2698
- Pew Charitable Trusts. Medication-assisted treatment improves outcomes for patients with opioid use Disorder. November, 2016.
 http://www.pewtrusts.org/~/media/assets/2016/11/medicationassistedtreatment_v3.pdf
- Pitt et al. Modeling Health Benefits and Harms of Public Policy Responses to the US Opioid Epidemic. AJPH. 2018;108(10):1394-1400.
- Porter J, Jick H. Addiction rare in patients treated with narcotics. *NEJM*. 1980;302:123.
- Powell D. et al. A transitioning epidemic: How the opioid crisis is driving the rise in hepatitis C. Health Affairs. 2019;38(2):287-294.

- Riches JR et al. Analysis of clothing and urine from Moscow theatre siege casualties reveals carfentanil and remifentanil
 use. Journal of Analytical Toxicology. 2012;36:647-656.
- Robinson TE, Berridge KC. Addiction. *Ann Rev Psych.* 2003;54:27-53.
- Rossen LM, Bastian B, Warner M, Khan D, Chong Y. Drug poisoning mortality: United States, 1999–2016. National Center for Health Statistics. 2017. https://www.cdc.gov/nchs/data-visualization/drug-poisoning-mortality/
- Rudd RA et al. Increases in drug and opioid-involved overdose deaths United States, 2010–2015. MMWR. 2016;65(50-51):1445-1452.
- Rutkow L et al. Emergency legal authority and the opioid crisis. NEJM. 2017;377:2512-2517.
- Sordo L. BMJ. 2017;357:1550. https://doi.org/10.1136/bmj.j1550
- Stover BD et al. Factors associated with early opioid prescription among workers with low back injuries. The Journal of Pain. 2006;7(10): 718-725.
- Substance Abuse and Mental Health Services Administration (SAMHSA). Center for Behavioral Health Statistics and Quality.

 Treatment Episode Data Set (TEDS): 2001–2011. National Admissions to Substance Abuse Treatment Services. Rockville, MD: SAMHSA, BHSIS Ser. S-65, DHHS Publ. No. SMA 13-4772; 2013.

- Sulman H et al. Opioids in the workplace. Issue Brief, the Massachusetts Policy Forum. November 1, 2018.
 http://masshealthpolicyforum.brandeis.edu/forums/Documents/Opioids%20in%20the%20Workforce2018/Issue%20
 Brief%20Opioids%20in%20the%20Workforce.FINAL.pdf
- Thumala V et al. Interstate variations in dispensing of opioids, 5th edition, WCRI-19-26 July, 2019.
 https://www.wcrinet.org/reports/interstate-variations-in-dispensing-of-opioids-5th-edition
- Van Zee A. The promotion and marketing of oxycontin: commercial triumph, public health tragedy. Am J Public Health. 2009;99(2):221-227.
- Volkow ND, McLellan AT. Opioid abuse in chronic pain—misconceptions and mitigation strategies. NEJM.
 2016;374:1253-1263.
- Volkow N, Collins F. The role of science in addressing the opioid crisis. NEJM. 2017; 377: 391-394.
- Zedler BK et al. Validation of a screening risk index for serious prescription opioid-induced respiratory depression or overdose in a US commercial health plan claims database. *Pain Med* 2015;16:1566-1579.
- Zedler BK et al. Validation of a screening risk index for serious prescription opioid-induced respiratory depression or overdose in a US commercial health plan claims database. *Pain Med* 2018; 19:68-78.